



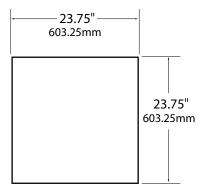


# **BEFORE YOU BEGIN**

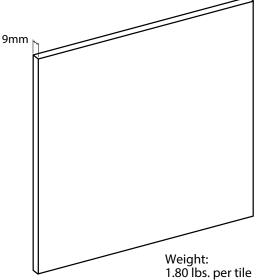
- Contractor is responsible for adequately reinforcing walls and/or ceilings for product installation.
- Middle Atlantic Products accepts no responsibility for inadequatley reinforcing and preparing walls and/or ceilings.
- The information contained in this drawing is the sole property of Middle Atlantic Products. Any reproduction in part or whole without the written permission of Middle Atlantic Products is prohibited.

# **COMPONENT KEY**

#### **FOCAL POINT**



### **Square Tiles**



## **INSTRUCTION KEY**



**ATTENTION** 



**SEE ADDITIONAL INSTRUCTIONS** 



**POWER OFF** 



**POWER ON** 





TILES CAN BE TRIMMED TO SIZE WITH UTILITY KNIFE OR TABLE SAW

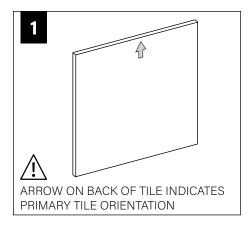


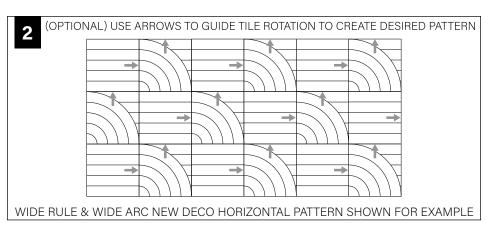
**CONSTRUCTION ADHESIVE** OR DOUBLE-SIDED TAPE RECOMMENDED FOR TILE INSTALLTION

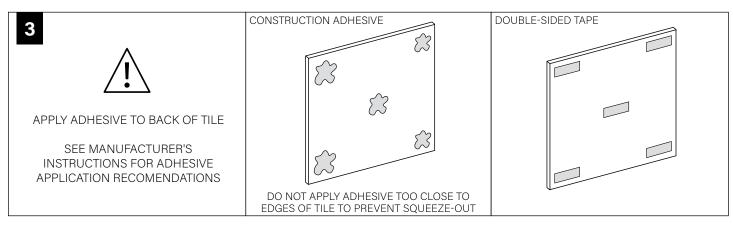


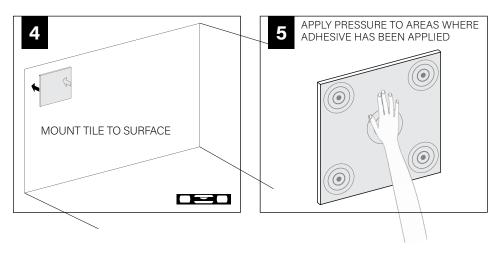
SEE ADHESIVE MANUFACTURER'S INSTRUCTIONS FOR SURFACE PREPARATION RECOMMENDATIONS

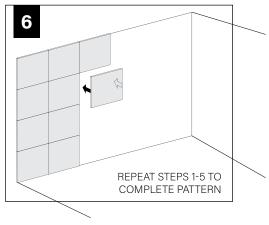
240395 REV. B 1 of 2











240395 REV. B **2 of 2**